REAVES

RECTANGULAR DROP-IN SINK

☐ **6410STZ** Single Hole ☐ **6440STZ** 4" Center

PRODUCT SPECS

- Fine fireclay
- Rear overflow hole
- Single hole or 4" faucet center
- Template supplied
- Faucet not included

DIMENSIONS

515mm W x 440mm D x 190mm H 201/4" W x 173/8" D x 71/2" H

COMPLIANCE CERTIFICATIONS

Meets or exceeds the following:

- IAPMO cUPC
- ASME A112.19.2 / CSA B45.1
- ADA Guidelines & ANSI A117.1
- NBC and OBC Section 3.8 barrier free design and CSA B651 Standard

SHIPPING

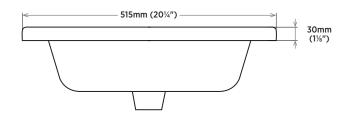
Cube 1.87 GW 27 lbs

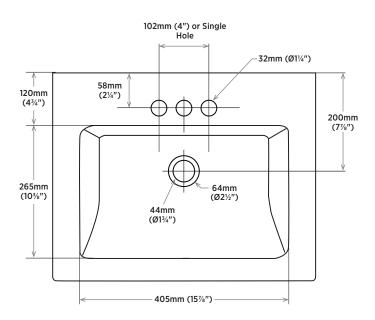


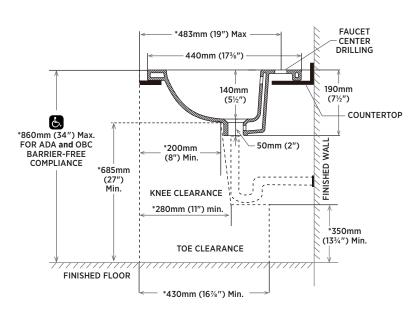


NOTES: Dimensions of fixtures are nominal and may vary within the range of tolerances established by ASME standard A112.19.2. These measurements are subject to change or cancellation. No responsibility is assumed for use of superseded or voided pages.

This product is designed to comply with ADA and OBC barrier free requirements, if installed according to the standard. It is the responsibility of the installer to comply with this standard prior to installation.







NOTE: *Starred measurements comply with ADA and OBC barrier free accessibility requirements.